Brambles

2007 Interim Results

21 February 2007



David Turner Chief Executive Officer





1H07 sees transformation complete

- Delivered strong profit growth
- Asset disposal program successfully completed
- Unification completed
- Utilisation of cash
 - Special Dividend (US\$434 million, October 2006)
 - Cash Alternative (US\$950 million, December 2006)
- Positioned to deliver further shareholder value

2

Summary - Interim results

- Continuing operations
 - Sales revenue US\$1.9bn (up 6%)
 - Comparable operating profit US\$421m (up 20%)
 - PAT¹ at US\$271m (up 46%)
 - EPS¹ 16.7 US cents (up 54%)
 - BVA at US\$196m (up US\$59m)

1 Before special items Growth % calculated on US\$ constant currency basis **Brambles**

Business highlights

- CHEP Americas
 - Sales growth 6%, profits up 31%
 - Further operational efficiencies

CHEP Europe

- Sales growth 2%, profits up 5%
- Increased costs lumber (US\$2m) and Brentwood closure (US\$8m)
- CHEP RoW
 - Sales growth 9%, profits up 13%
- Recall
 - Integration of AUSDOC and key customer wins
 - Sales growth 14%, profits up 27%

Growth % calculated on US\$ constant currency basis

4

2007 Interim Results

Mike Ihlein Chief Financial Officer

Brambles

Strong growth in profit and BVA

	Actual		Constant	
AIFRS	1H07 US\$m	1H07 US\$m	1H06 US\$m	Growth %
Continuing operations ¹				
Sales revenue	1,872.7	1,811.2	1,707.6	6
Comparable operating profit	421.2	410.5	342.3	20
PBT	413.1	402.7	280.6	44
PAT	270.6	263.8	180.1	46
EPS ¹ (cents)	16.7	16.3	10.6	54
BVA (June 06 rates)		196	137	US\$59m
Brambles Group				
PAT (after special items)	982.6		251.9	
EPS ¹ (cents)	18.4		15.7	
Free cash flow (before special items)	208.5		162.8	US\$45.7m
1 Before special items		Growth %	% calculated on US\$ of	constant currency basis

6

Brambles

Solid sales in continuing operations

	Actual		Constant	
AIFRS	1H07 US\$m	1H07 US\$m	1H06 US\$m	Growth %
CHEP	1,564.6	1,512.6	1,445.0	5
Recall	308.1	298.6	262.6	14
Continuing operations	1,872.7	1,811.2	1,707.6	6
Discontinued operations	252.1	238.5	1,323.2	nm ¹
Total	2,124.8	2,049.7	3,030.8	nm¹

1 Not meaningful due to timing of divestments

Growth % calculated on US\$ constant currency basis

...with operating profit growth in both CHEP and Recall

	Actual		Constant	
AIFRS	1H07 US\$m	1H07 US\$m	1H06 US\$m	Growth %
CHEP	385.2	375.1	317.8	18
Recall	50.0	48.3	38.1	27
Continuing (pre corporate)	435.2	423.4	355.9	19
Unallocated corporate costs	(14.0)	(12.9)	(13.6)	5
Continuing operations	421.2	410.5	342.3	20
Discontinued operations	40.6	38.3	128.2	nm¹
Total	461.8	448.8	470.5	nm¹

1 Not meaningful due to timing of divestments and the impact of the cessation of depreciation and JV accounting Growth % calculated on US\$ constant currency basis

8

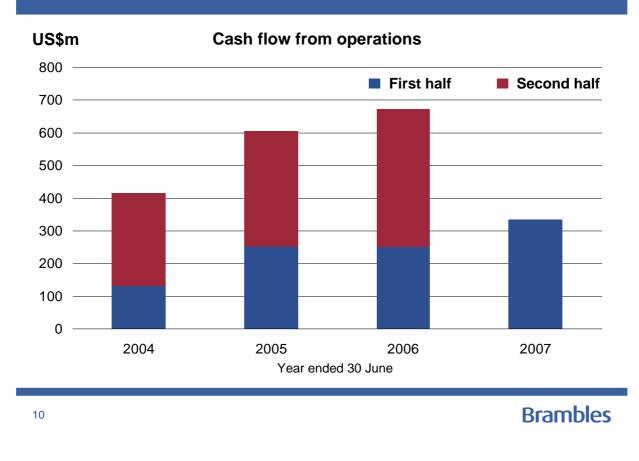
Brambles

Strong cash flow generation

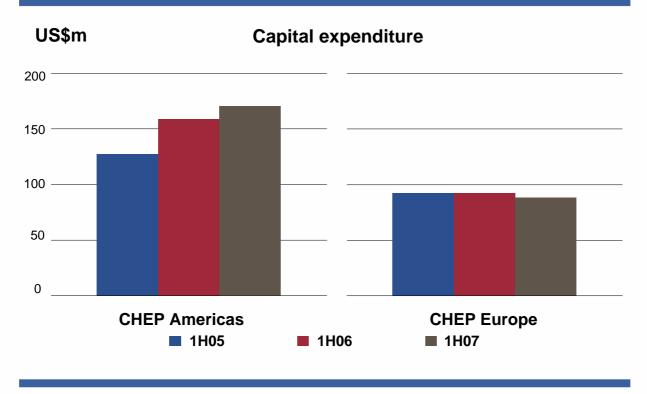
		Actual	
AIFRS	1H07 US\$m	1H06 US\$m	Change US\$m
Comparable operating profit ¹	421.2	342.3	78.9
Depreciation and amortisation ¹	197.2	192.9	4.3
EBITDA	618.4	535.2	83.2
Capital expenditure	(312.4)	(303.0)	(9.4)
Proceeds from disposals	37.8	36.7	1.1
Working capital movement	(54.2)	(45.5)	(8.7)
Irrecoverable pooling equipment provision	50.5	53.1	(2.6)
Provisions / Other	(29.1)	(31.3)	2.2
Cash flow from continuing operations	311.0	245.2	65.8
Discontinued operations	33.1	97.5	(64.4)
Special items	(90.7)	(5.5)	(85.2)
Cash flow from operations after special items	253.4	337.2	(83.8)
Financing costs and tax	(135.6)	(179.9)	44.3
Free cash flow	117.8	157.3	(39.5)
1 Excludes asset write-downs			



Excellent cash flow from CHEP



CHEP capex supports growth and Perfect Plants



Brambles

BVA - CHEP continues to deliver

AIFRS, June 06 rates	1H07 US\$m	1H06 US\$m	Growth US\$m
CHEP Americas	112	68	44
CHEP Europe	53	45	8
CHEP ROW	42	36	6
CHEP	207	149	58
Recall	0	(2)	2
Continuing (pre corporate)	207	147	60
Unallocated corporate costs	(11)	(10)	(1)
Total continuing operations	196	137	59

12

Brambles

Brambles

Financial ratios

AIFRS, Actual rates	Dec 06	Dec 05	Facilities/ Covenants
Closing Net Debt (US\$m)	927.4	2,023.1	3,771.0
Interest cover (x)			
 Comparable operating profit 	57.0	7.6	
• EBITDA	81.4	12.1	x 3.5 (min)
Net Debt / EBITDA (x)	0.7	1.4	x 3.5 (max)
Gearing (%)	27.7	45.3	
(Net Debt/Net Debt & Equity)	_		

Maintain financial structure consistent with investment grade credit



	Actual		Constant	
AIFRS	1H07 US\$m	1H07 US\$m	1H06 US\$m	Growth %
Americas	692.8	689.6	651.0	6
Europe	669.8	619.9	608.0	2
RoW	202.0	203.1	186.0	9
Sales revenue	1,564.6	1,512.6	1,445.0	5
Comparable operating profit	385.2	375.1	317.8	18
Profit margin (%)	25	25	22	3 рр

Growth % calculated on US\$ constant currency basis

14

Brambles

Americas continues strong profit growth *CEHEP*

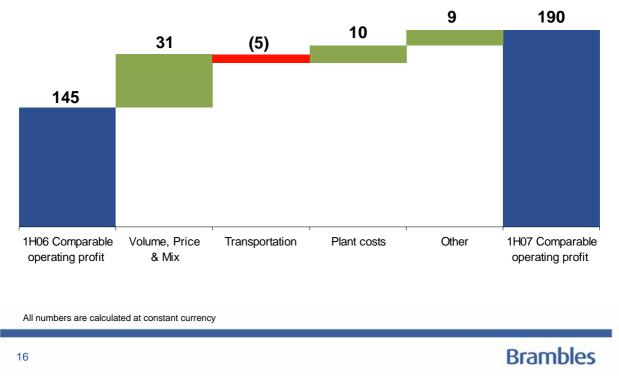
Comparable operating profit	Actual		Constant	
AIFRS	1H07 US\$m	1H07 US\$m	1H06 US\$m	Growth %
Americas	190.9	189.8	145.0	31
Europe	132.7	122.6	117.3	5
RoW	61.6	62.7	55.5	13
Total	385.2	375.1	317.8	18

Growth % calculated on US\$ constant currency basis

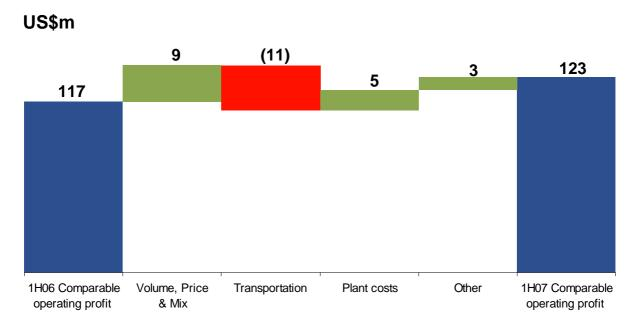
Americas – Volume and efficiencies deliver gains

CHEP

US\$m



Europe – Increased transport costs offsetting efficiencies



All numbers are calculated at constant currency



CHEP"

North America delivering growth

	Actual		Constant	
AIFRS	1H07 US\$m	1H07 US\$m	1H06 US\$m	Growth %
Americas	146.5	144.7	133.5	8
Europe	77.3	71.3	71.6	Note ¹
RoW	84.3	82.6	57.5	44
Sales revenue	308.1	298.6	262.6	14
Comparable operating profit	50.0	48.3	38.1	27
Profit margin (%)	16	16	15	1 pp

1 The underlying growth in sales was 5%, after adjusting for exiting the UK SDS business in FY06 Growth % calculated on US\$ constant currency basis

18

Brambles

Effective tax rate – continuing operations

	Actual 1H07	Actual 1H06
AIFRS	US\$m	US\$m
PBT ¹	413.1	280.6
Tax ¹	142.5	100.5
Effective tax rate % of PBT	34.5%	35.8%

1 Before special items

Special items

	Actual	
AIFRS	1H07 US\$m	1H06 US\$m
Amortisation of acquired intangible assets	(2.2)	(1.1)
Stamp duty on Unification	(28.8)	-
Restructuring and Unification costs	(69.1)	(9.4)
AUSDOC integration costs	-	(12.2)
Special items from continuing operations	(100.1)	(22.7)
Business disposals	784.7	45.7
Impairments	-	(14.0)
Restructuring and Unification costs	(3.0)	-
Special items from discontinued operations	781.7	31.7
Special items before tax	681.6	9.0
Тах	2.7	(23.0)
Total	684.3	(14.0)

20

Brambles

2007 Interim Results

David Turner Chief Executive Officer



Europe – focus on top line growth



- Significant growth potential
 - Existing customers
 - Converting white wood customers
 - » Increased cost of new white wood pallets
 - New geographies
- Improving customer satisfaction
 - Service levels
 - Invoicing
- On-going operational efficiencies
 - Perfect Plants
 - Transportation/Network optimisation

22

Brambles

Americas – further network optimisation *CEHEP*

- Total Pallet Management (TPM) evolving rapidly
 - Distributors/Emitters
 - Expanding footprint
 - » 69 Service Centres, 129 TPM locations
 - Favourably impacts network logistics
 - Embedded in customers' premises
- Technology adapted for TPMs
 - Inspection and sorting
- Sales effort continuing to drive top line growth

Perfect Plant technology into Es and Ds CELEP

- Perfect Plants
 - 8 commissioned in 1H07
 - » Europe (Swindon, Dublin)
 - » Americas (Mexico City, Brampton Canada, Atlanta)
 - » RoW (Erskine Park, Kraaifontein, Bloemfontein)
 - 8 more in 2H07
 - 12 Sorting modules to be installed at Es and Ds
 - 6 Facilities to be upgraded
- First Generation II plant operational
 - Robotics
 - Process automation

24

Recall - solid improvement

- Strong contract wins in North America
 - Bank of America, Chevron (Document Management Solutions)
 - JPMorgan 50% of contract (Secure Destruction Services)
- Focus on processes and costs
- AUSDOC integration benefits

Brambles

recall

Capital Management

- On-going share buy-backs announced
- Reviewing alternatives

Brambles

Outlook for 2007

- CHEP another year of strong profit growth
- CHEP Americas
 - Solid growth in sales and continuing very strong profit growth
- CHEP Europe
 - Focus on acquiring new customers and operational efficiencies
 - Continued profit growth and good cash generation
- CHEP RoW continues to perform well
- Recall organic sales growth similar in 2H07
- Good progress in sales, profit and cash generation

26

Disclaimer statement

The release, publication or distribution of this presentation in certain jurisdictions may be restricted by law and therefore persons in such jurisdictions into which this presentation is released, published or distributed should inform themselves about and observe such restrictions.

This presentation does not constitute, or form part of, an offer to sell or the solicitation of an offer to subscribe for or buy any securities, nor the solicitation of any vote or approval in any jurisdiction, nor shall there be any sale, issue or transfer of the securities referred to in this presentation in any jurisdiction in contravention of applicable law.

Persons needing advice should consult their stockbroker, bank manager, solicitor, accountant or other independent financial advisor. Certain statements made in this presentation are forward-looking statements. These forward-looking statements are not historical facts but rather are based on Brambles' current expectations, estimates and projections about the industry in which Brambles operates, and beliefs and assumptions. Words such as "anticipates," "expects," "intends," "plans," "believes," "seeks," "estimates," and similar expressions are intended to identify forward-looking statements. These statements are not guarantees of future performance and are subject to known and unknown risks, uncertainties and other factors, some of which are beyond the control of Brambles, are difficult to predict and could cause actual results to differ materially from those expressed or forecasted in the forwardlooking statements. Brambles cautions shareholders and prospective shareholders not to place undue reliance on these forward-looking statements, which reflect the view of Brambles only as of the date of this presentation. The forward-looking statements made in this presentation relate only to events as of the date on which the statements are made. Brambles will not undertake any obligation to release publicly any revisions or updates to these forward-looking statements to reflect events, circumstances or unanticipated events occurring after the date of this presentation except as required by law or by any appropriate regulatory authority.

Brambles

Brambles

28

2007 Interim Results

21 February 2007



Glossary of terms & measures

Except where noted, common terms and measures used in this document are based upon the following definitions:

Sales revenue	Excludes revenues of associates and non trading revenue.
Comparable operating profit	Profit before finance costs, tax and special items. Includes PAT of associates.
РВТ	Profit before tax and special items. Includes PAT of associates.
ΡΑΤ	Profit after tax before special items, and minority interests.
EPS	Profit after tax, minority interests and special items, divided by shares in issue.
DPS	Dividends declared in the period divided by shares in issue.
Shares in issue	Based on weighted average shares in issue of 1,620.7m in 1H07; 1,695.6m in 1H06.
Organic growth	Growth from existing customers or new customers acquired, though not through a business acquisition.

30

Glossary of terms & measures

Appendix 1b

Brambles

Except where noted, common terms and measures used in this document are based upon the following definitions:

Constant currency	Translation of both current period and comparable period results into US dollars at the actual monthly exchange rates applicable for the comparable period.
Actual rates	Based upon conversion of local currency into US dollars using the average of the difference between buy and sell rates applicable at each month end.
Continuing operations	Refers to CHEP, Recall and Corporate.
Discontinued operations	All businesses which have been or are expected to be divested.
Special items	Special items comprise impairments, exceptional items, fair value adjustments and amortisation of acquired non-goodwill intangible assets (other than software). Exceptional items are items of income or expense which are considered to be outside the ordinary course of business and are, either individually or in aggregate, material to Brambles or to the relevant business segment.
Unification	The process by which Brambles Limited acquired all Brambles Industries Limited and Brambles Industries plc shares under separate schemes of arrangement.



Brambles

Glossary of terms & measures

Except where noted, common terms and measures used in this document are based upon the following definitions:

Unallocated corporate costs	Head office costs which are not allocated back to the divisions. These are excluded from the segmental analyses.
Associates	50% or less equity, minimum 20%.
Free Cash Flow (FCF)	Cash flow generated after net capital expenditure, finance costs and taxation but excluding the net cost of acquisitions and proceeds from business disposals.
BVA	Brambles Value Added, calculated in US\$ AIFRS as comparable operating profit – (12% x Average capital invested) at June 2006 exchange rates .
Average capital invested	Calculated as a 12 month average. Capital invested is calculated as net assets before tax balances, cash and borrowings, but after adding back accumulated pre-tax special items (excluding those associated with the restructuring, Unification and divestment program). Semi-annual average capital invested calculated as a 6 month average.
ROCI	Calculated as comparable operating profit divided by average capital invested.
Capital expenditure (capex)	On a cash flow basis. Unless otherwise stated, excludes intangible assets, investments in associates and equity acquisitions and is shown gross of any fixed asset disposals proceeds.

32

Contact details

John Hobson

Head of Investor Relations

john.hobson@brambles.com

+61 (2) 9256 5216

Michael Sharp

Vice President Corporate Affairs

michael.sharp@brambles.com

+61 (2) 9256 5255